www.oewd.org

WORKFORCE DIRECTOR'S REPORT

Chad Houston, Director of Workforce Strategy Office of Economic and Workforce Development

Prepared for Workforce Investment San Francisco (WISF) Executive Committee






ECONOMIC INDICATORS – UNEMPLOYMENT RATE

SF Unemployment Rate

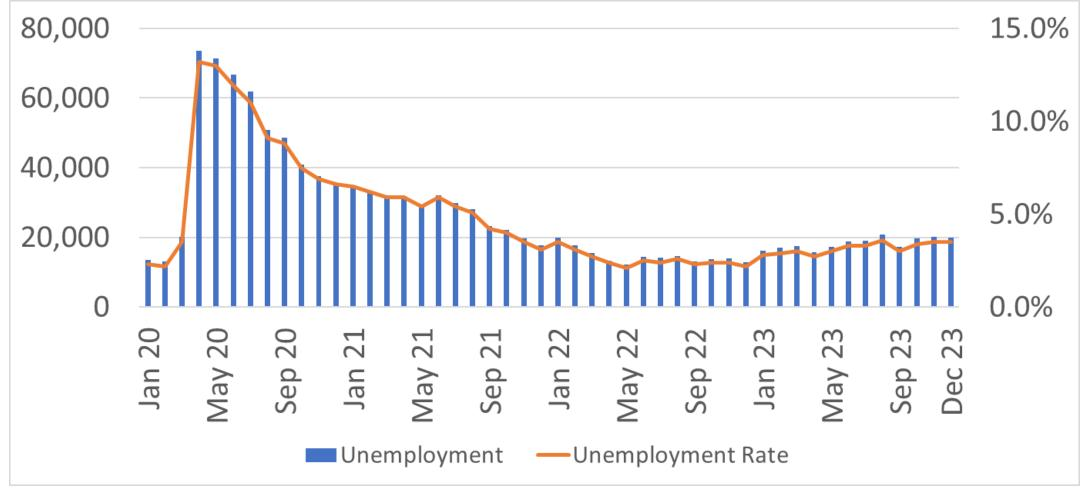
SF County	Unemployment	Rate				
Dec 2022	11,700	2.0%				
Jan 2023	16,200	2.8%				
Feb 2023	17,100	2.9%				
Mar 2023	17,400	3.0%				
Apr 2023	15,700	2.7%				
May 2023	17,200	3.0%				
Jun 2023	18,800	3.3%				
Jul 2023	19,100	3.3%				
Aug 2023	20,800	3.6%				
Sep 2023	17,200	3.0%				
Oct 2023	19,700	3.4%				
Nov 2023	20,100	3.5%				
Dec 2023	20,000	3.5%				





Source: California EDD, US Bureau of Labor Statistics

ECONOMIC INDICATORS – UNEMPLOYMENT RATE





ECONOMIC INDICATORS – CHANGE IN EMPLOYMENT

Change in Area Employment Since December 2019 by Industry							
SF Metro District (SF + San Mateo Counties)							
Industry	Dec 2019	Dec 2023*	Change Since Dec 2019	% Change Since Dec 2019			
Mining, Logging, & Construction	43,100	39,900	(3,200)	-7%			
Manufacturing	39,100	38,900	(200)	-0.51%			
Trade, Transportation, & Utilities	159,000	139,900	(19,100)	-12%			
Information	100,700	122,800	22,100	22%			
Financial Activities	87,400	88,700	1,300	1%			
Professional & Business Services	297,900	312,800	14,900	5%			
Private Education & Health Services	149,000	169,800	20,800	14%			
Leisure & Hospitality	150,200	129,800	(20,400)	-14%			
Other Services	41,700	39,400	(2,300)	-6%			
Government	132,700	138,900	6,200	5%			
Farm	1,600	2,000	400	25%			
TOTAL	1,202,400	1,222,900	20,500	1.70%			

Source: CA EDD, US Bureau of Labor Statistics **Preliminary*



ECONOMIC INDICATORS – CHANGE IN EMPLOYMENT

Change in Area Employment Since September 2023 by Industry						
SF Metro District (SF + San Mateo Counties)						
Industry	Sep 2023*	Dec 2023*	Change Since Sep 2023	% Change Since Sep 2023		
Mining, Logging, & Construction	40,000	39,900	(100)	-0.25%		
Manufacturing	38,900	38,900	-	0.00%		
Trade, Transportation, & Utilities	136,900	139,900	3,000	2.19%		
Information	124,800	122,800	(2,000)	-1.60%		
Financial Activities	89,800	88,700	(1,100)	-1.22%		
Professional & Business Services	313,500	312,800	(700)	-0.22%		
Private Education & Health Services	166,100	169,800	3,700	2.23%		
Leisure & Hospitality	129,300	129,800	500	0.39%		
Other Services	39,000	39,400	400	1.03%		
Government	137,000	138,900	1,900	1.39%		
Farm	2,000	2,000	-	0.00%		
TOTAL	1,217,300	1,222,900	5,600	0.46%		

Source: CA EDD, US Bureau of Labor Statistics **Preliminary*



COMMUNITY HIGHLIGHTS

JOB CENTERS

Your First Stop to the Future.



Draft Strategic Priorities

- 1. Apprenticeship & Pre-Apprenticeship
- 2. Data Sharing

Strategic Priorities


- 3. DEI / Prioritizing Vulnerable Community Members
- 4. Youth Workforce Programs
- 5. Coordination of Partners' Plans & Priorities

Committee on City Workforce Alignment - OEWD





COMMUNITY HIGHLIGHTS









COMMUNITY HIGHLIGHTS







www.oewd.org

DISCUSSION

Chad Houston, Director of Workforce Strategy Office of Economic and Workforce Development

Prepared for Workforce Investment San Francisco (WISF) Executive Committee



