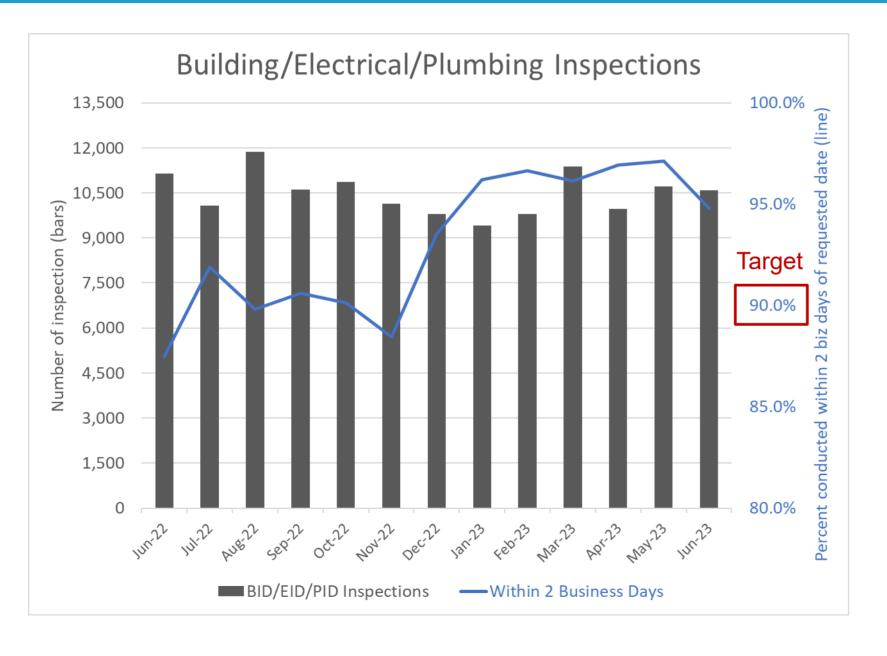
BIC Regular Meeting of July 19, 2023

Agenda Item 4e

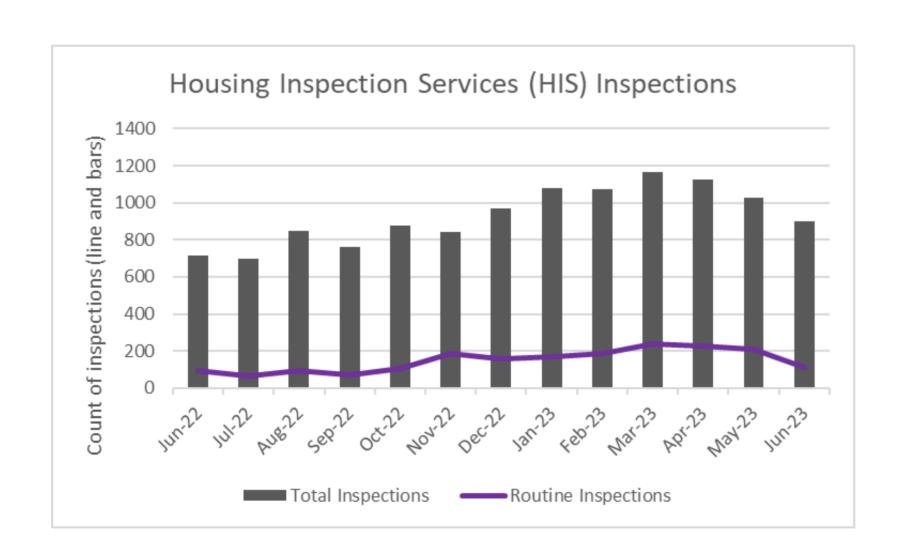


Building/Electrical/Plumbing Inspection Statistics – June 2023



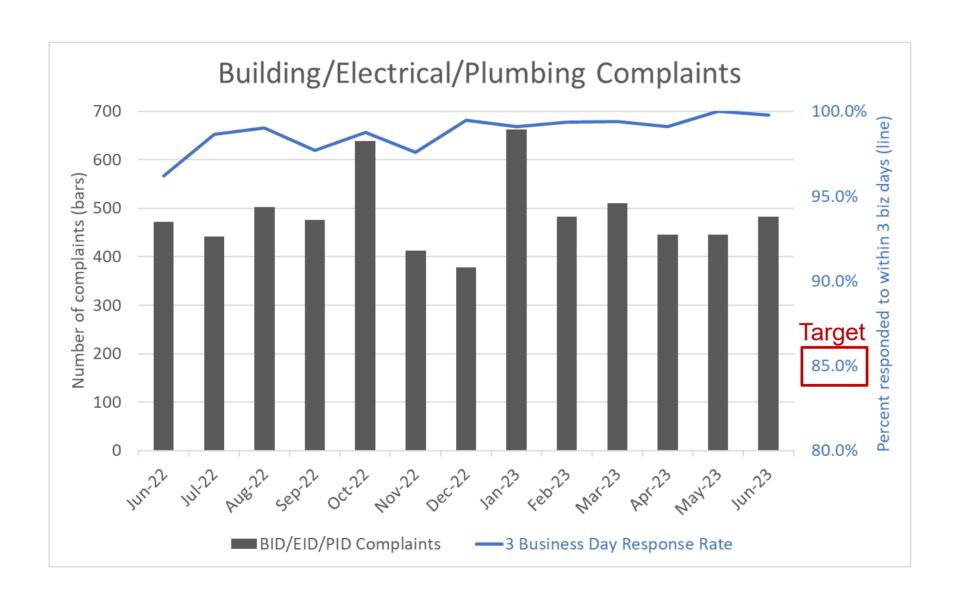
The Building, Electrical, and Plumbing Inspection Divisions completed 10,594 inspections in June, with 95% of them conducted within 2 business days of the requested date.

Housing Inspection Statistics – June 2023



Housing Inspection Services completed **899 inspections in**June, with **112 of them being**routine inspections of multifamily housing.

Building/Electrical/Plumbing Complaint Statistics – June 2023

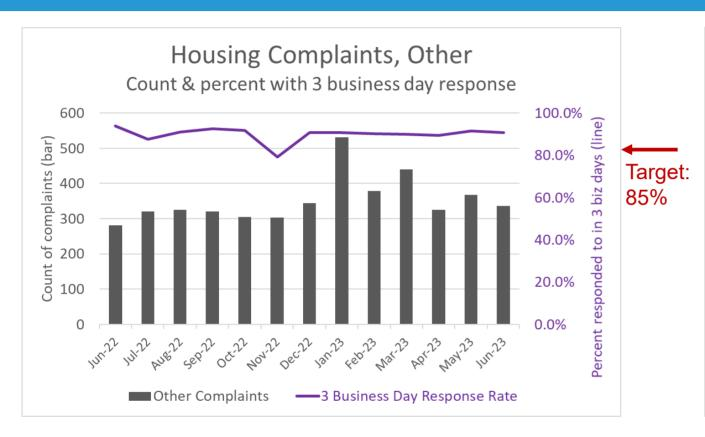


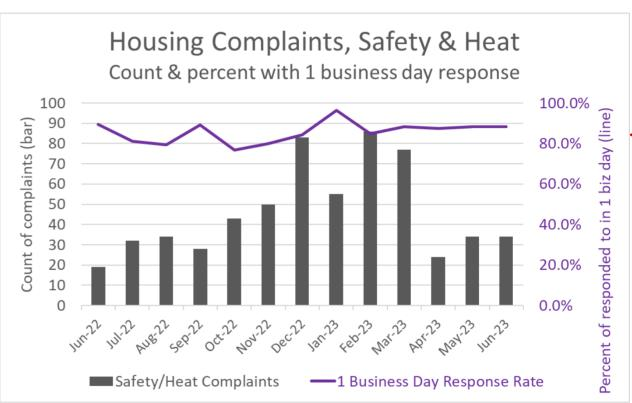
 The Building, Electrical, and Plumbing Inspection Divisions received 483 complaints in June and responded to 100% of them within 3 business days.

Code Enforcement Division

 Cases sent to Director's Hearing: 66

Housing Complaint Statistics – June 2023





- Housing Inspection Services received
 336 other complaints and responded
 to 91% of them within 3 business
 days in June.
- Housing Inspection Services received sent 45 cases to Director's Hearing and abated 334 cases with an NOV in June.
- Housing Inspection Services received 34 safety/heat complaints and responded to 88% of them within 1 business day.

Target:

85%



THANK YOU