### BIC Regular Meeting of May 17, 2023

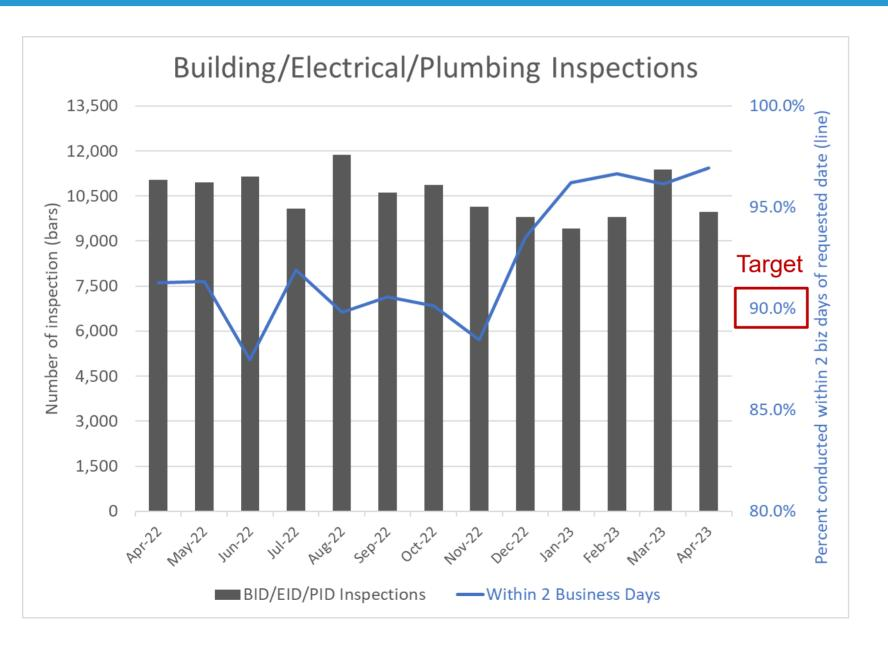
Agenda Item 13e

	January	February	March	April	May	June	July
BID							
Building Inspections Performed	4,500	4,645	5,470	4,789			
Complaints Received	596	420	438	369			
Complaint Response within 24-72 hours	592	418	435	367			
Complaints with 1st Notice of Violation sent	128	103	74	74			
Complaints Received and Abated without NOV	247	189	224	171			
Abated Complaints with Notice of Violations	38	40	46	28			
2nd Notice of Violations Referred to Code Enforce	24	24	35	30			
HIS							
Housing Inspections Performed	1,078	1,075	1,164	1,123			T
Complaints Received	598	479	535	369			
Complaint Response within 24-72 hours	584	470	504	345			
Complaints with Notice of Violations issued	229	175	200	174			
Abated Complaints with NOVs	371	427	460	377			
# of Cases Sent to Director's Hearing	38	41	47	39			
Routine Inspections	183	196	240	237			
CES							
# of Cases Sent to Director's Hearing	47	67	85	65			
# of Order of Abatements Issued	12	15	18	16			
# of Cases Under Advisement	0	0	0	0			
# of Cases Abated	106	123	163	127			
Code Enforcement Inspections Peformed	482	476	554	681			
# of Cases Referred to BIC-LC	1		- 1	0			
# of Cases Referred to City Attorney	1	2	1	1			
	2nd 1/4	2nd 1/4	2nd 1/4	3rd 1/4	3rd 1/4	3rd 1/4	4th 1/4
CODE ENFORCEMENT OUTREACH PROG							
Total people reached out to	22 007	22 007	22.007	44 FG7	44 F.C-		

CODE ENFORCEMENT OUTREACH PROGRAMS											
Total people reached out to	33,807	33,807	33,807	41,567	41,567	41,567					
Counseling cases	410	410	410	486	486	486					
Community Program Participants	4,753	4,753	4,753	7,416	7,416	7,416					
Cases Resolved	787	787	787	321	321	321					

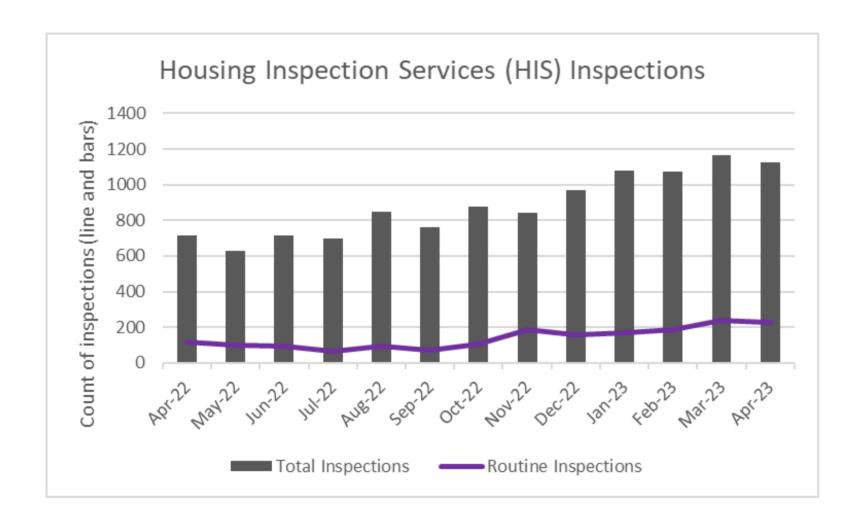


# Building/Electrical/Plumbing Inspection Statistics – April 2023



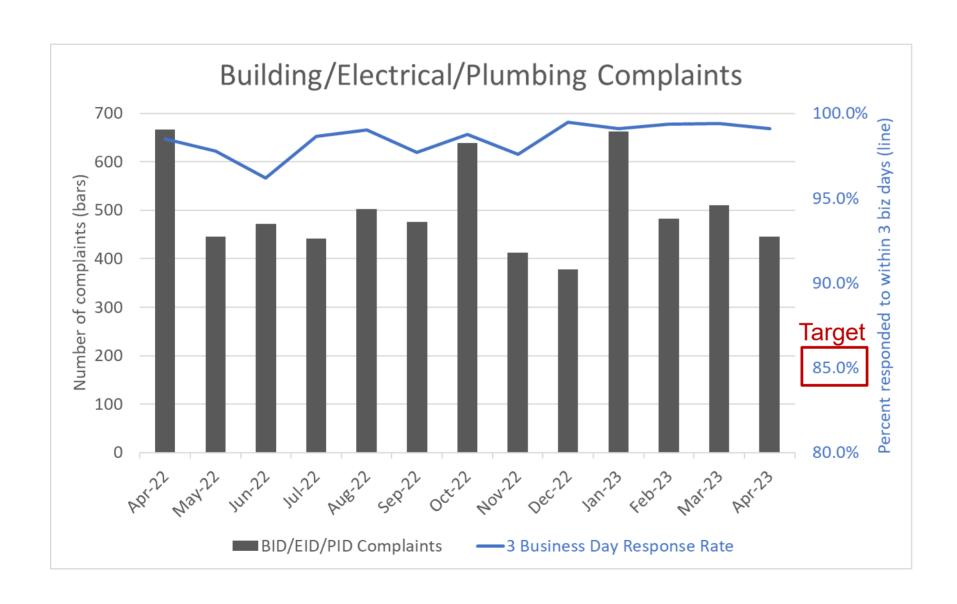
The Building, Electrical, and Plumbing Inspection Divisions completed **9,965 inspections** in April, with **97%** of them conducted within 2 business days of the requested date.

### **Housing Inspection Statistics – April 2023**



Housing Inspection Services completed **1,123 inspections** in April, with **229** of them being routine inspections of multi-family housing.

# Building/Electrical/Plumbing Complaint Statistics – April 2023

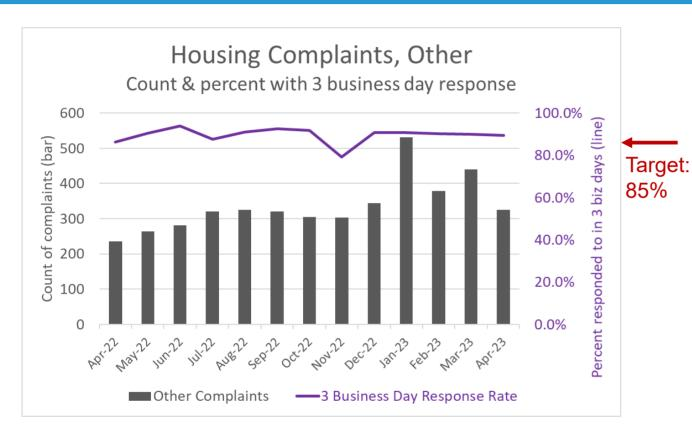


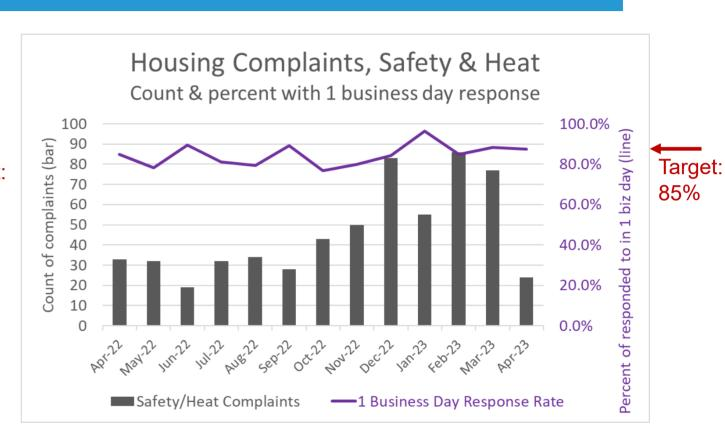
 The Building, Electrical, and Plumbing Inspection Divisions received 446 complaints in April and responded to 99% of them within 3 business days.

#### **Code Enforcement Division**

 Cases sent to Director's Hearing: 65

#### **Housing Complaint Statistics – April 2023**





- Housing Inspection Services received
  325 other complaints and responded to
  90% of them within 3 business days in April.
- Housing Inspection Services sent 39
  cases to Director's Hearing and abated
  377 cases with an NOV in April.
- Housing Inspection Services received 24 safety/heat complaints and responded to 88% of them within 1 business day.



### **THANK YOU**