



EARLY INTERVENTION SYSTEM

3RD/4TH QUARTER 2022



CITY & COUNTY OF SAN FRANCISCO

TEAM



Bill Toomey

Lieutenant



Darwin Naval

Sergeant



Wendy Leung

Senior Analyst



Stephanie Soileau

Senior Analyst

SFPD | EARLY INTERVENTION SYSTEM



Identifies Performance Indicators



Mechanism for ensuring accountability that may cause liability



Extra support during a stressful time, <u>BEFORE</u> an adverse event



Improve overall employee performance






PERFORMANCE INDICATORS

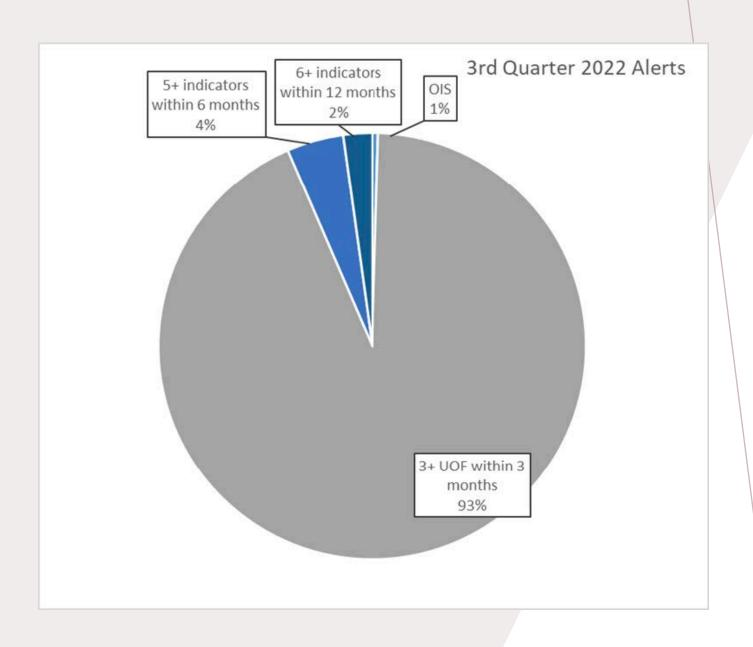
- Use of Force
- Officer-Involved Shooting
- Officer-Involved Discharge
- EEO Complaints
- Civil Suits

- On-Duty Collisions
- DPA Complaints
- IAD Complaints
- Tort Claims
- Vehicle Pursuits

CURRENT ALERT THRESHOLDS



- 1+ Officer-Involved Shooting/Officer-Involved Discharge
- 3+ Use of Force Incidents in a 3-month period
- 3+ DPA complaints in a 6-month period
- Any 5+ indicators in a 6-month period
- 4+ DPA complaints in a 12-month period
- Any 6+ indicators in a 12-month period

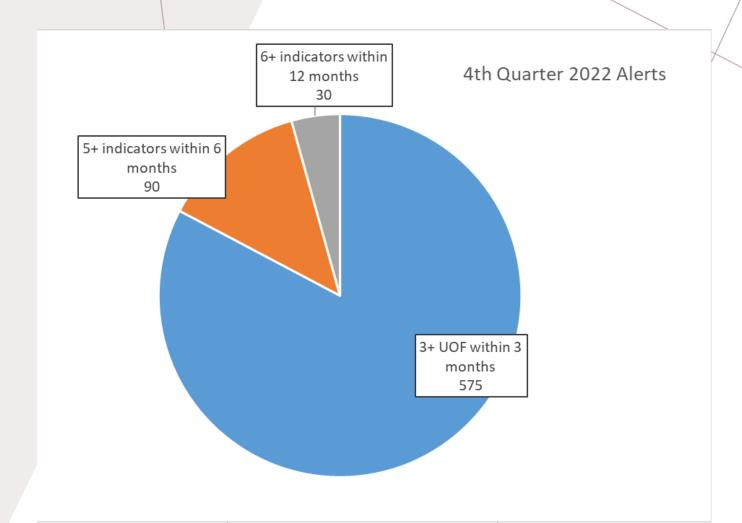


ALERTS BY TYPE | Q3 2022

93% of Alerts were generated for having 3+ Uses of Force within 3 months.

ALERTS BY TYPE | Q4 2022

82.7% of Alerts were generated for having 3+ Uses of Force within 3 months.



MEMBERS RECEIVING ALERTS

	Q3 2022	Q4 2022
1 Alert	170 Members	233 Members
2 Alerts	185 Members	168 Members
3 Alerts	108 Members	42 Members
At least 1 Alert	463 Members	443 Members

EIS Alerts by Quarter					
		Monthly Total	Quarterly Total		
	Jan	33			
Q1 2022	Feb	24	89		
	Mar	32			
	Apr	18			
Q2 2022	May	196	471		
	Jun	257			
	Jul	301			
Q3 2022	Aug	284	864		
	Sep	279			
Q4 2022	Oct	268			
	Nov	258	695		
	Dec	169			

ALERTS BY QUARTER

There was a 19.6% decrease in the number of alerts generated in Q4 2022 compared to Q3 2022.

INDICATOR POINTS BY QUARTER

	OIS	OID	UOF	DPA	IAD	EEO	Civil Suits	Tort Claims	Vehicle Pursuits	On-Duty Collision	Total
Q3 2022	4	0	2132	0	34	3	2	8	0	0	2183
Q4 2022	0	0	1362	0	20	1	5	21	0	9	1418

There was a 36.1% <u>decrease</u> in the number of UOF Indicators generated in Q4 2022 compared to Q3 2022.



INTERVENTIONS

	Active Interventions	New Interventions Opened	Interventions Completed & Closed
Q3 2022	0	1	0
Q4 2022	1	0	0

ENGAGEMENTS OUTSIDE EIS

Туре	Q3 2022	Q4 2022
Informal Counseling	95	147
Formal Counseling	9	1
Performance Improvement Plans	1	1





Progress Report

- > AIM
 - > Technical setback with the current AIM program involving data from use of force incidents.
 - > IT, EIS and Benchmark have implemented solutions to prevent further data loss and recovery.
 - Benchmark is currently investigating the root cause of this issue.
- BMS (Benchmark Management System)
 - ➤ Work on other projects (i.e. Personnel, STOP, UOF forms) have been temporarily put on hold until issues with AIM are resolved. SFPD is in regular communications with BMS.



QUESTIONS? COMMENTS?

Early Intervention System | Legal Division

Email: sfpdeisadmin@sfgov.org

Office: (415) 837-7183