BIC Regular Meeting of February 14, 2023

Agenda Item 12e

	January	February	March	April	May	June	July
BID							
Building Inspections Performed	4,500						
Complaints Received	596						
Complaint Response within 24-72 hours	592						
Complaints with 1st Notice of Violation sent	128						
Complaints Received and Abated without NOV	247						
Abated Complaints with Notice of Violations	38		i i				
2nd Notice of Violations Referred to Code Enforce	24						
HIS							
Housing Inspections Performed	1,078						
Complaints Received	598						
Complaint Response within 24-72 hours	584						
Complaints with Notice of Violations issued	229						
Abated Complaints with NOVs	371						
# of Cases Sent to Director's Hearing	38						
Routine Inspections	183						
CES			- 19 B			Later.	
# of Cases Sent to Director's Hearing	47						
# of Order of Abatements Issued	12						
# of Cases Under Advisement	0						
# of Cases Abated	106						
Code Enforcement Inspections Peformed	482						
# of Cases Referred to BIC-LC	1					1	
# of Cases Referred to City Attorney	1						

	2nd 1/4	2nd 1/4	2nd 1/4	3rd 1/4	3rd 1/4	3rd 1/4	4th 1/4
CODE ENFORCEMENT OUTREACH P	ROGRAMS						
Total people reached out to							
Counseling cases							
Community Program Participants							
Cases Resolved							



E-10

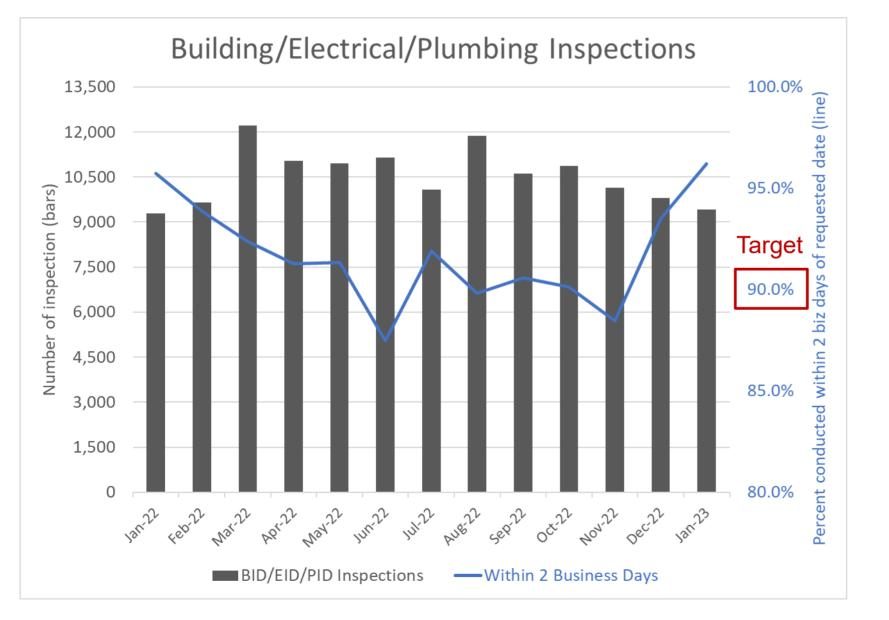
all all

10-1

Inspection Services Update Building Inspection Commission, February 14, 2023

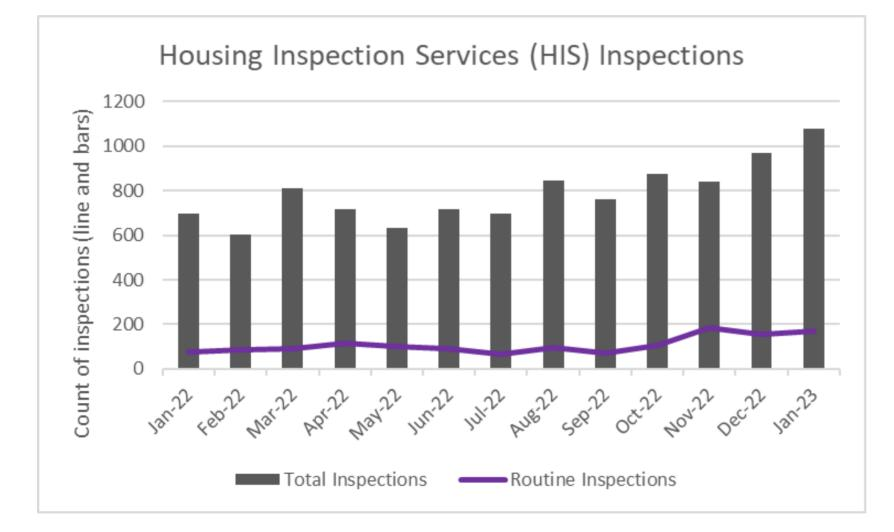
414

Building/Electrical/Plumbing Inspection Statistics – January 2023



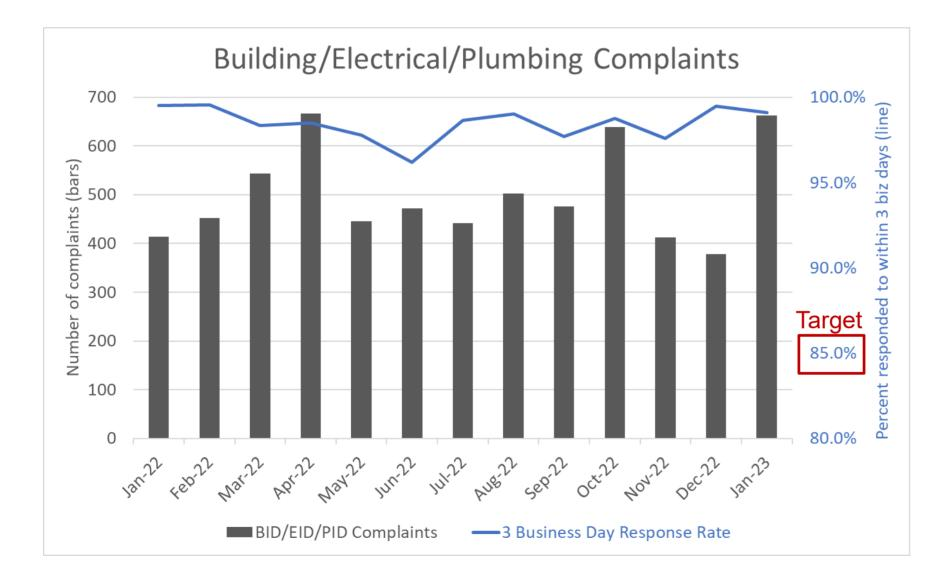
The Building, Electrical, and Plumbing Inspection Divisions completed 9,418 inspections in January, with 96% of them conducted within 2 business days of the requested date.

Housing Inspection Statistics – January 2023



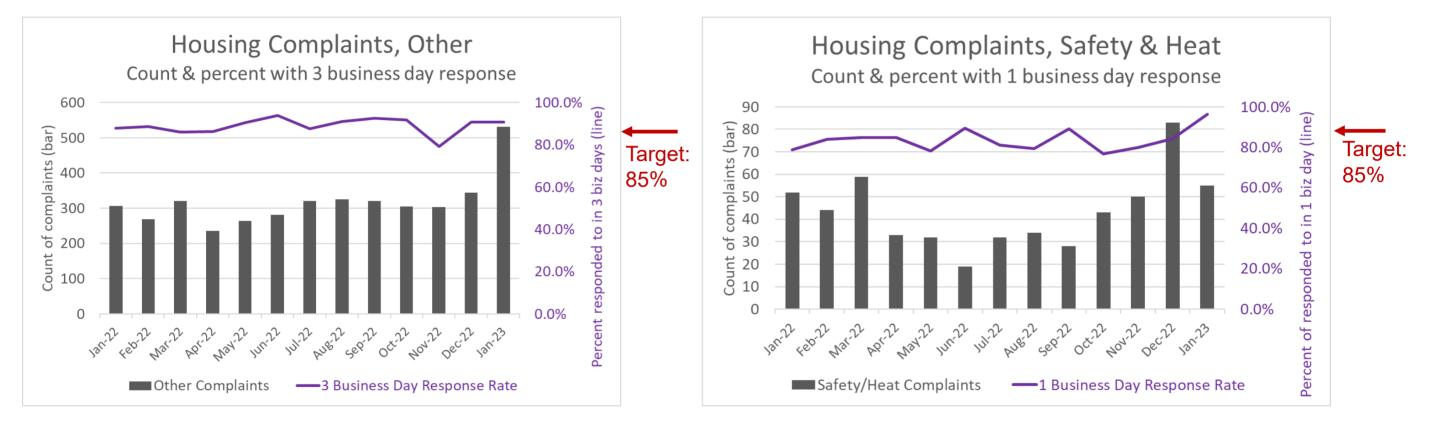
Housing Inspection Services completed **1,078 inspections in November, with 169 of them being routine** inspections of multi-family housing.

Building/Electrical/Plumbing Complaint Statistics – January 2023



The Building, Electrical, and Plumbing Inspection Divisions received 663 complaints in January and responded to 99% of them within 3 business days.

Housing Complaint Statistics – January 2023



- Housing Inspection Services received
 531 other complaints and responded to 91% of them within 3 business days in January.
- Housing Inspection Services sent **38** cases to Director's Hearing and abated **371** cases with an NOV in January.
- Housing Inspection Services received 55 safety/heat complaints and responded to 96% of them within 1 business day.



THANK YOU