



EARLY INTERVENTION SYSTEM

2ND QUARTER 2022



CITY & COUNTY OF SAN FRANCISCO

TEAM



William Toomey

Lieutenant



Darwin Naval

Sergeant



Wendy Leung

Senior Analyst



Stephanie Soileau

Senior Analyst

SFPD | EARLY INTERVENTION SYSTEM



Identifies Performance Indicators



Mechanism for ensuring accountability that may cause liability



Extra support during a stressful time, <u>BEFORE</u> an adverse event



Improve overall employee performance






PERFORMANCE INDICATORS

- Use of Force
- Officer-Involved Shooting
- Officer-Involved Discharge
- EEO Complaints
- Civil Suits

- On-Duty Collisions
- DPA Complaints
- IAD Complaints
- Tort Claims
- Vehicle Pursuits

CURRENT ALERT THRESHOLDS



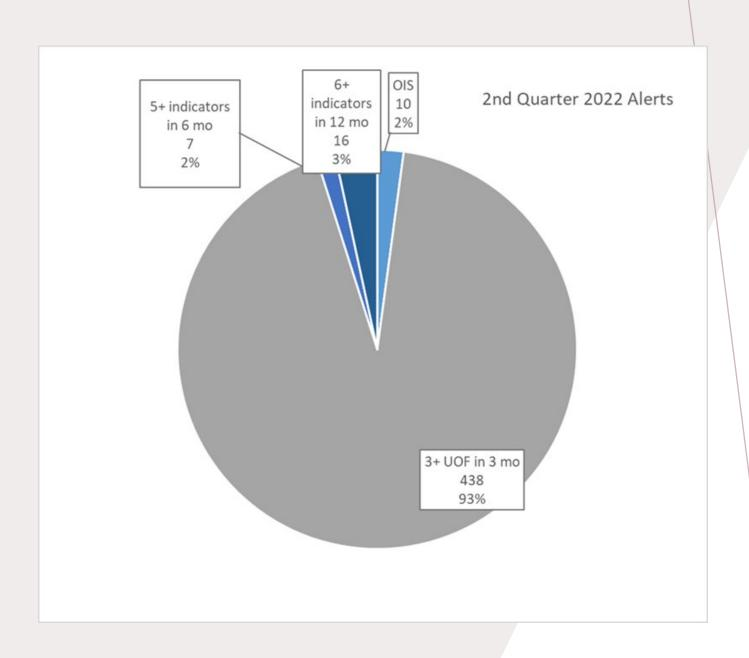
- 1+ Officer-Involved Shooting/Officer-Involved Discharge
- 3+ Use of Force Incidents in a 3-month period
- 3+ DPA complaints in a 6-month period
- Any 5+ indicators in a 6-month period
- 4+ DPA complaints in a 12-month period
- Any 6+ indicators in a 12-month period

USE OF FORCE POLICY UPDATE

- Physical Control Reporting Threshold
- Firearm at Low Ready Position
- New Use of Force Reporting Program in CDW

Revision for DGO 5.01





ALERTS BY TYPE

There were two Officer-Involved Shootings (OIS) during the second Quarter of 2022; one involving one officer and one involving nine officers.

MEMBERS RECEIVING ALERTS

16.2% (321) of active sworn members generated at least one alert.

	Q2 2022	
182 Members	1 Alert	182 x 1 = 182 Alerts
128 Members	2 Alerts	128 x 2 = 256 Alerts
11 Members	3 Alerts	11 x 3 = 33 Alerts
321 Members	At Least 1 Alert	471 Alerts

EIS Alerts by Quarter					
		Monthly Total	Quarterly Total		
	Apr	14			
Q2 2021	May	22	50		
	Jun	14			
	Jul	25			
Q3 2021	Aug 20		71		
	Sept	26			
	Oct	38	100		
Q4 2021	Nov	26			
	Dec	36			
	Jan	33	89		
Q1 2022	Feb	24			
	Mar	32			
	Apr	18			
Q2 2022	May 196		471		
	Jun	257			

ALERTS BY QUARTER

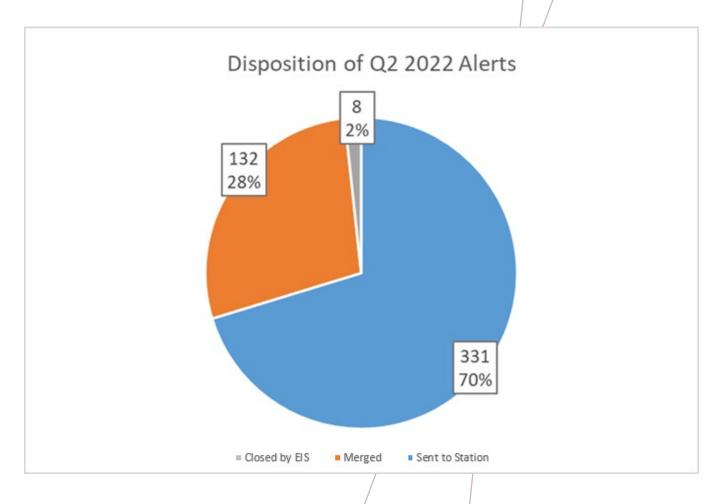
There was a 429.2% increase in alerts from Q1 2022 to Q2 2022.

INDICATOR POINTS BY QUARTER

Q2 2022 Indicator Points (Compared to Q2 2021)											
	OIS	Oll	UOF	DPA	IAD	EEO	Civil Suits	Tort Claims	Vehicle Pursuits	On-Duty Collision	Total
Apr - Jun 2022	11	0	1945	5	39	6	7	14	0	2	2,029
Apr - Jun 2021	1	0	267	96	106	1	3	8	27	25	534

DISPOSITION OF ALERTS

*Alerts are generated every month and sent out to stations during the following months: February, April, June, August, October, December. Only the most recent alert is sent to the officer's unit. Please note that the EIS Unit records both alerts for data-tracking purposes.





INTERVENTIONS

	Active Interventions	New Interventions Opened	Interventions Completed & Closed
Q2 2021	0	0	1
Q2 2022	1	0	0

ENGAGEMENTS OUTSIDE EIS

Туре	Q2 2021	Q2 2022
Informal Counseling	55	72
Formal Counseling	6	3
Performance Improvement Plans	3	2

First Sign Early Intervention System



- Current Phase
 - Continuing with data collection and validation
 - Running and assessing model
- Next phase
 - Discussions on DGO 3.19 with the working group
 - Discussing roles and permissions



DGO 5.01 Revisions

- Collaborated with the Academy, DPA, FTFO Office and the Commission
- Revised DGO 5.01 tentatively scheduled to take effect 12/8/22.



QUESTIONS? COMMENTS?

Early Intervention System | Legal Division

Email: sfpdeisadmin@sfgov.org

Office: (415) 837-7183