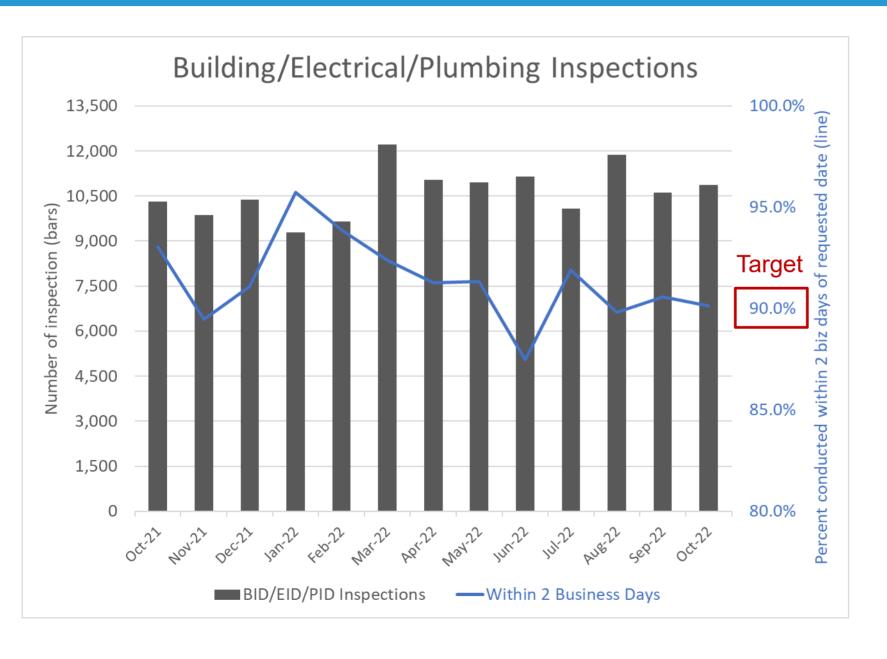
BIC Regular Meeting of November 16, 2022

Agenda Item 4e

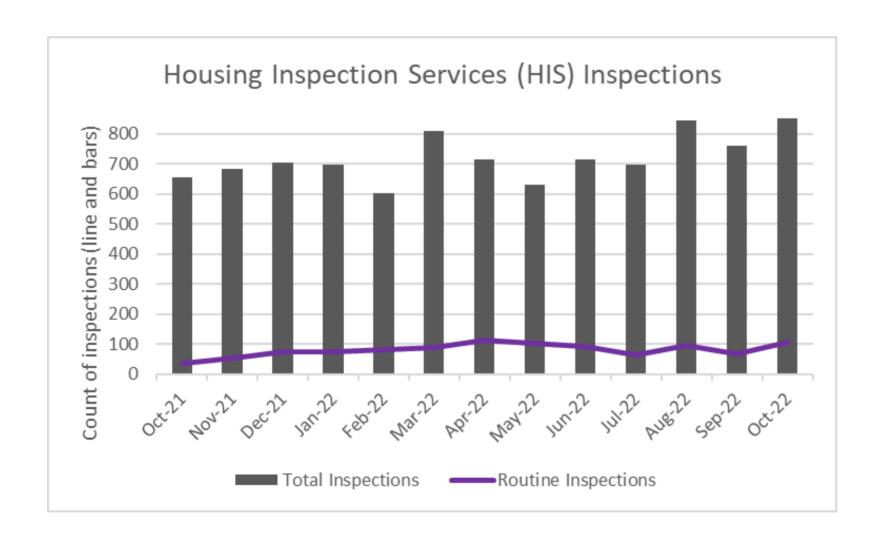


Building/Electrical/Plumbing Inspection Statistics – October 2022



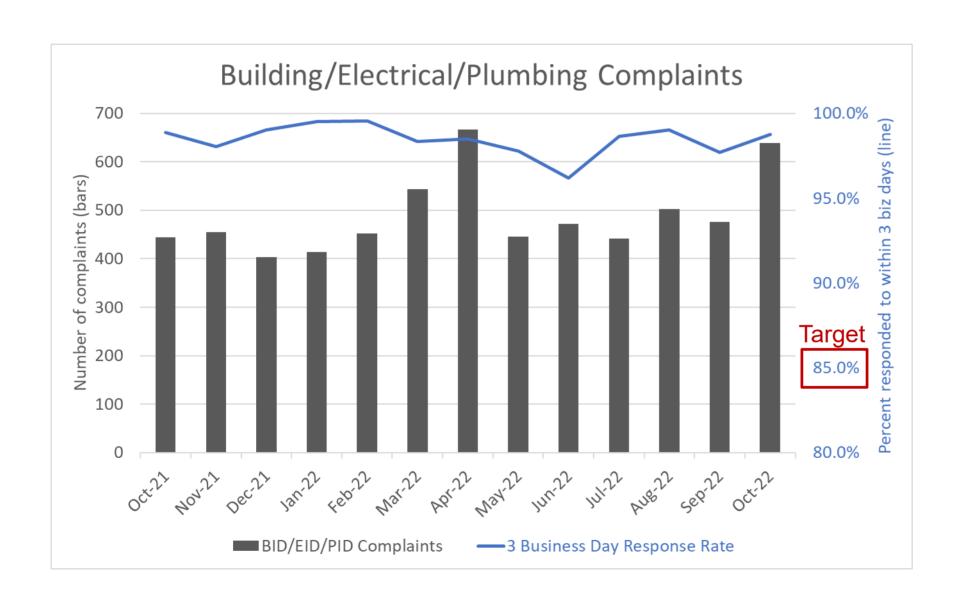
The Building, Electrical, and Plumbing Inspection Divisions completed 10,866 inspections in October, with 90% of them conducted within 2 business days of the requested date.

Housing Inspection Statistics – October 2022



Housing Inspection Services completed 876 inspections in October, with 107 of them being routine inspections of multi-family housing.

Building/Electrical/Plumbing Complaint Statistics – October 2022

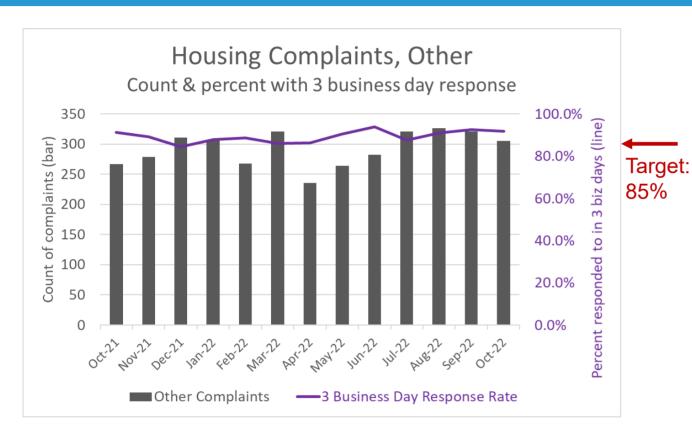


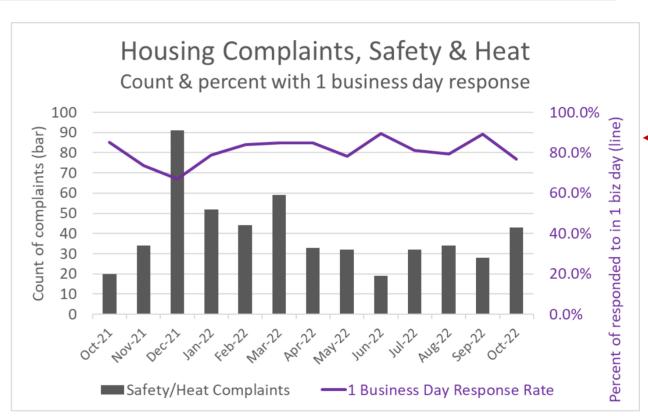
 The Building, Electrical, and Plumbing Inspection Divisions received 638 complaints in October, and responded to 99% of them within 3 business days.

Code Enforcement Division

 Cases sent to Director's Hearing: 63

Housing Complaint Statistics – October 2022





Target: 85%

- Housing Inspection Services received
 305 other complaints and responded
 to over 92% of them within 3
 business days in October.
- Housing Inspection Services sent 33
 cases to Director's Hearing and
 abated 328 cases with an NOV in
 October.
- Housing Inspection Services received 43 safety/heat complaints and responded to 77% of them within 1 business day.



THANK YOU